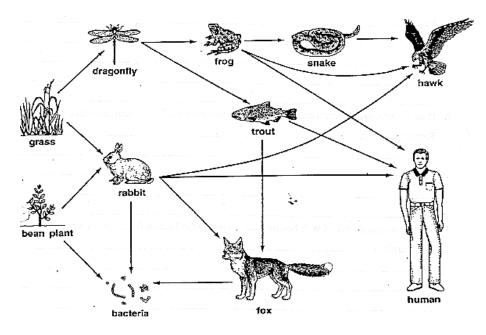
K	St. Catherine's High School				
	Annual Exam – June 2017				
	Name:		Class:	6	
	Subject:	Science	Journal:	/10	
		Science	Exam Total:	/90	
	Duration:	1 hour 30 minutes	Final Total:	/100	

SECTION A

1) Look at the following picture and answer the questions below:



Questions	Answers
1a) What does the picture above show?	
(1/2 mark)	
1b) Mention 1 producer. (1/2 mark)	
1c) Mention 2 consumers. (1 mark)	
1d) Which is the decomposer? (1/2 mark)	
1e) Write down 1 herbivore. (1/2 mark)	
1f) Write down 1 carnivore. (1/2 mark)	
1g) Mention 1 predator. (1/2 mark)	
1h) What would happen to the grass if the	
rabbit was to become extinct? (1 mark)	

Prey	
Conservation	
Action plan	
Photosynthesis	
Omnivore	

SECTION B

1) Fill in the blanks using an appropriate word:	(7 marks)
Materials can be changed into various ways. Some changes are	; the
change can be undone or An example of	this change is
Some changes are and so canno	ot be undone or
reversed. Therefore the change is Burning is	considered an
change while melting is considered a	change.
2) Answer the following questions.	
a) What are mixtures?	(2 marks)
b) What are the four techniques used to separate mixtures?	(4 marks)

3) Look at the picture and answer the questions below.



a) How can I separate the salad?

(1 mark)

(1 mark)

B) How can I separate the soup?

C) If iron fillings were added to the soil how could I separate the mixture? (1 mark)

4) State whether the following are TRUE or FALSE

(9 marks)

SECTION C

1a) Name the following organs:

(8 marks)

1b) Mention any other TWO organs found in the body.

(2 marks)

2) Which body system is involved in each of the following actions?

(5 marks)

a) You feel full after eating a big meal.	
b) You pull your hand away quickly from a hot surface.	
c) You take deep breaths after running a race.	
d) You feel the need to go to the bathroom.	
e) You have to check your pulse rate after a long walk.	

3) Circle the correct answer.

(5 marks)

a) A passage by which food goes from mouth to stomach.

Mouth - large intestine - gullet - small intestine

b) Part of the urinary system that removes waste products from the blood and secrete urine.

Kidney - ureters - urethra – bladder

c) Sack in which urine collects in the body.

Kidney - ureters - urethra – bladder

d) This part of our body let's our brain know activities inside and outside our body.

Blood vessels - nerves - brain - spinal cord

e) This organ pumps all blood around the body.

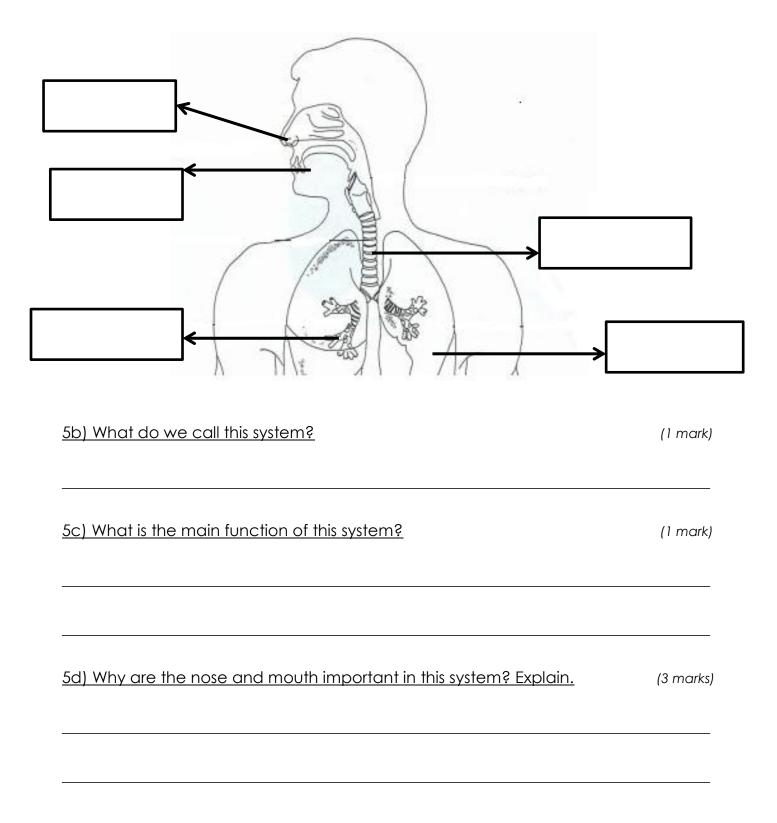
Heart - stomach - pulse - bladder

<u>4a) Look at the diagram below and explain the system in your own words.</u> <u>Remember to write down the name of the system, the process and its function.</u>

(Getterman)	(7 marks)
Mouth	
Esophagus	
LiverStomach	
Gallbladder — Pancreas Large intestine (colon) Small intestine	
Rectum © Healthwise. Incorporated	
<u>4b) What is the function of the liver?</u>	(1 mark)
<u>4c) What happens to the waste from the large intestines?</u>	(2 marks)
	12

5a) Look at the diagram below and label it.

(5 marks)

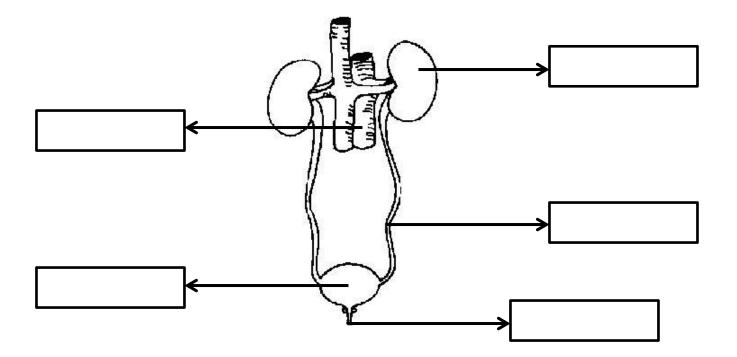


6a	Connect the or	aan on the	left to the o	correct descrip	otion on the rid	ght. (4 marks)
<u> </u>						<u>j</u>

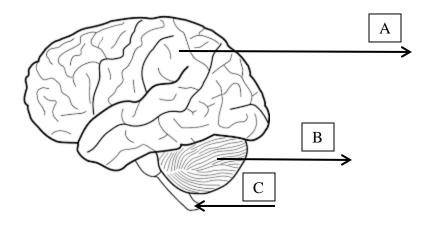
1. Ureter	Bean-shaped organ
2. Kidney	Stores urine
3. Bladder	Connects the bladder to the outside
4. Urethra	Takes urine from the kidney to the bladder.

6b) Label the following diagram.

(5 marks)



7) Look at the picture below and answer the following questions:



a) Name the parts label above:



B) Explain one of the parts?

(3 marks)

(3 marks)

Go back and check your work carefully! Breathe... Good luck ©